


# Truck-mounted concrete pump

BSF 36-4.16 H

.17 i LS

Output up to 170 m<sup>3</sup>/h
Delivery pressure up to 130 bar\*





Note: Standard version. Dimensions and weights depend on truck, pump model and equipment. Dimensions in mm for MB-Actros 3243.

Illustrations show special equipment

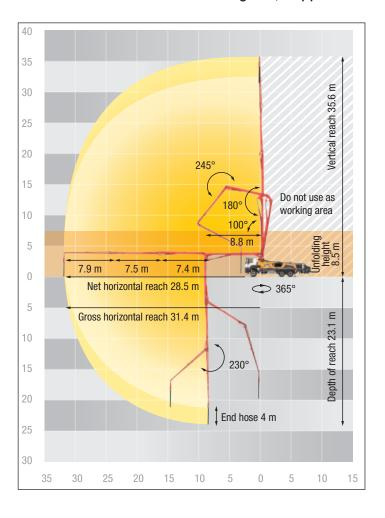
## Technical data

Boom M 36-4					
Sections			4		
Reach height		m	35.6		
Horizontal reach	gross	m	31.4		
	net	m	28.5		
Reach depth max.		m	23.1		
Unfolding height		m	8.5		
End hose length		m	4		
Folding system			Z		
Delivery line			DN 125		

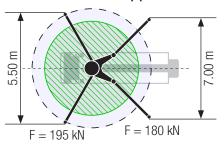
Pump		BSF	.16 H	.17 i LS
Rod side	Output	m³/h	160	-
	Delivery pressure	bar	85	-
	Strokes	1/min.	31	-
Piston side	Output	m³/h	108	170
	Delivery pressure	bar	130	85
	Strokes	1/min.	21	27
	Delivery cylinder	Ø mm	230	250
	Stroke	mm	2100	2100

<sup>\*)</sup> Delivery line boom max. 85 bar. All data maximum theoretical.

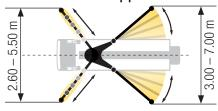
## BSF 36-4 Reach information diagram, Support



## Standard – Full support



## iSC – Flexible support



Dimensions can differ depending on configuration. Support width based on center of support leg. The specified values are reference forces.

# **Delivery scope Standard Line**

#### Support

Full support system

Support plates (4x), in 2 magazines

#### **Control systems**

Agitator, controllable via remote control or local

EOC 2.0 (Ergonic Output Control)

Ergonic 3 control system

Ergonic Graphic Display 9.7" incl. Ergonic diagnosis interface

Radio remote control with display

#### Hopper

Agitator rotation automatic, dep. on pump direction

Agitator safety switch off (RFID)

Central hopper lubrication, electric

Delivery cylinder, chrome-plated

Hinged elbow with cleaning port

Rubber collar on concrete hopper

Spectacle wear plate DURO 22

Steps left and right, zinc-plated

S-valve transfer switchover fast/slow

Wash-out port lid with locked slide pin

#### Cleaning

Cleaning hose 8 m + 2 m incl. bracket and nozzle

Compressed air connection, rear side

Connection for water tank filling, both-sided

Container for sponge balls

Operating position at hopper to drain water pipe

Water outlet on hopper, for small quantities (1/2")

Water pump, 160 I/min 25 bar

Water tank 700 I

#### **Delivery line**

Deck delivery line in boom delivery line quality Delivery line PROLINE 1000 (1-layer)

End hose 4 m DN125

#### Safety

Connections for hydraulic emergency supply (boom)

Guardrail right side

Mushroom button for horn, yellow

Towing eye

#### Lighting

Control points lighting, LED

Hopper lighting, LED

Light for illumination pump and water box, LED

Lighting of control box, LED

#### Miscellaneous

Delivery note box plastic

Hydraulic hose for replacement in hose pack

Operating instruction and spare parts manual (1x paper, 1x CD-ROM)

Paintwork Putzmeister Standard

Tool kit

Putzmeister Concrete Pumps GmbH | P.O. Box 2152 | 72629 Aichtal | Tel. +49 7127 599-0 | Fax +49 7127 599-520 | pmw@putzmeister.com Right to make amendments reserved | © by Putzmeister | All rights reserved | Printed in Germany | 24 02